The Case for Transit

Presented to the Torch Club 15 December 2020

By Douglas Funke
President, Citizens for Regional Transit

Topics

- Citizens for Regional Transit
- What we had and lost
- What other cities are doing to get it back
- The world's greatest waterfront
- Why extend Buffalo's Light Rail the financial case
- Transit and the Environment
- Is there public support?
- Conclusion

Citizens for Regional Transit


- Grass roots, citizens' nonprofit organization that <u>promotes the expansion of Metro Rail</u> to serve all of WNY.
- Began in 1965 as the South Towns Area Rapid Transit (START) committee. Now known as the Citizens for Regional Transit (CRT).
- Our <u>mission is to educate the public and</u>
 <u>community leaders</u> about the features,
 functions, and advantages of a complete 46
 mile Metro Rail system and efficient region wide transit connections.

Email: crtc@citizenstransit.org

URL: <u>www.citizenstransit.org</u>

Facebook: "CitizensforRegionalTransit"

Twitter: "WNYTransit"



Our Mission: Connect Buffalo-Niagara with Transit





















CITIZENS for REGIONAL TRANSI

Some of Our Accomplishments

- Averted sale of DL&W ROW
- Light rail extensions (worked on for 40 years!)
 - Amherst extension in planning
 - DL&W Terminal extension starting
- Trolley in Niagara Falls (CRT WNYEA plank)
- New multimodal train station in Buffalo (CRT PPG plank)
 - Served on Mayor's site selection committee
- WNY State Delegation Support for increased transit budget
 - Averted \$10M NFTA deficit (2018)
 - Increased State Transit Operating Assistance (STOA)
 - Increased capital funding (\$100M, 2020-2025)
- Legislation disallowing IDA forgiveness of Mortgage Recording Tax
- Pedestrian safety actions (e.g., Niagara Falls Boulevard)
- Successful petitions
- Proposed gondola study





Buffalo News. Saturday, November 28, 2020

Topics

- Citizens for Regional Transit
- What we had and lost
- What other cities are doing to get it back
- The world's greatest waterfront
- Why extend Buffalo's Light Rail the financial case
- Transit and the Environment
- Is there public support?
- Conclusion

What We Had and Lost



1939 Streetcar network

Main Street, Buffalo, 1901. Source: Purchased from Buffalo History Museum

Topics

- Citizens for Regional Transit
- What we had and lost
- What other cities are doing to get it back
- The world's greatest waterfront
- Why extend Buffalo's Light Rail the financial case
- Transit and the Environment
- Is there public support?
- Conclusion

Cities Across the US Are Building and Expanding Their Metro Rail Systems

Rail to the Airport

- Atlanta, GA
- Baltimore-Washington, MD
- Boston, MA
- Chicago, IL (O'Hare)
- Cleveland, OH
- Dallas/Ft. Worth, TX
- Denver, CO (planned-2015)
- Miami, FL
- Minneapolis-St. Paul, MN
- Newark, NJ
- New York City, NY (Kennedy)
- Oakland, CA
- Philadelphia, PA
- Phoenix, AZ

- Portland, OR
- Salt Lake City, UT
- · San Francisco, CA
- Seattle-Tacoma, WA
- St. Louis, MO
- Washington, DC (Reagan)
- Washington, DC (Dulles) (planned-2018)

Trolleys

- Atlanta, GA (planned)
- Charlotte, NC (in Const.)
- · Cincinnati, OH
- Dallas, TX (planned)
- Kenosha, WS
- Memphis, TN
- New Orleans, LA
- Philadelphia, PA
- San Francisco, CA
- · Savannah, GA
- Seattle, WA
- Tucson, AZ
- Washington, DC (planned)

Source: Streetcars, trolleys making a comeback in the US. 4/25/12.

FoxNews.com.

http://www.foxnews.com/us/2012/04/25/street-cars-trolleys-making-comeback-in-us/

Source: More US airports add rail service to downtown. USA Today. Updated 6/5/09.

http://usatoday30.usatoday.com/money/industries/travel/2009-05-25-rail-lines-airport-city-center N.htm



90% of Ballot Initiatives Successful in 2020

2020 Snapshot	
53	Public Transit Measures on the Ballot
47	Wins for Transit (90.38%)
5	Losses for Transit
\$1,884,911,547	Revenue Total
\$926,265,547	Known Transit Revenue
Revenue Types	
36	Property Tax
11	Sales Tax
4	Bond
1	Payroll Tax

APTA Center for Transportation Excellence. (https://cfte.org/initiatives/campaigns/?campaignyear= 2020&startdate=1577858400&enddate=1609480800)

Sonoma, CA Fairfax County, VA Wexford County, MI Bellingham, WA Spring Lake Township, MI St. Louis, Ithica, and Pine River Statewide, Maine Township, MI Austin, TX Parkersburg, WV Newton County, GA Vienna, WV Seattle, WA Huntington, WV Portland, OR Monongalia County, WV Bend, OR Fort Gratiot, MI Wheeling and Bethlehem, WV Denver, CO Fort Huron, MI San Antonio, TX Lucas County, OH Missoula, MT Belmont and Jefferson Counties, OH Durand, MI Hamilton County, OH Shiawassee Township, MI Anchorage, AK San Francisco, Santa Clara and San . Mateo, CA Benzie County, MI Monroe, MI Clare County, MI Gwinnett County, GA New Haven Township, MI Kalkaska County, MI Midland County, MI Lansing, MI Escanaba, MI Kalamazoo County, MI Genesee County, MI Van Buren County, MI Friendship County, MI Saginaw Township, MI Clinton County, MI Manistee County, MI Arenac County, MI Marin and Sonoma Counties, CA Oremaw County, MI Ludington and Scottville, MI Contra Costa County, GA losco County, MI Redlands, CA

Narquette County, MI



Topics

- Citizens for Regional Transit
- What we had and lost
- What other cities are doing to get it back
- The world's greatest waterfront
- Why extend Buffalo's Light Rail the financial case
- Transit and the Environment
- Is there public support?
- Conclusion

Visitors Find Little to Do Here!

The Buffalo News November 13, 2013

Mist opportunities: Visitors to Falls find little reason to stay

BY: Aaron Besecker



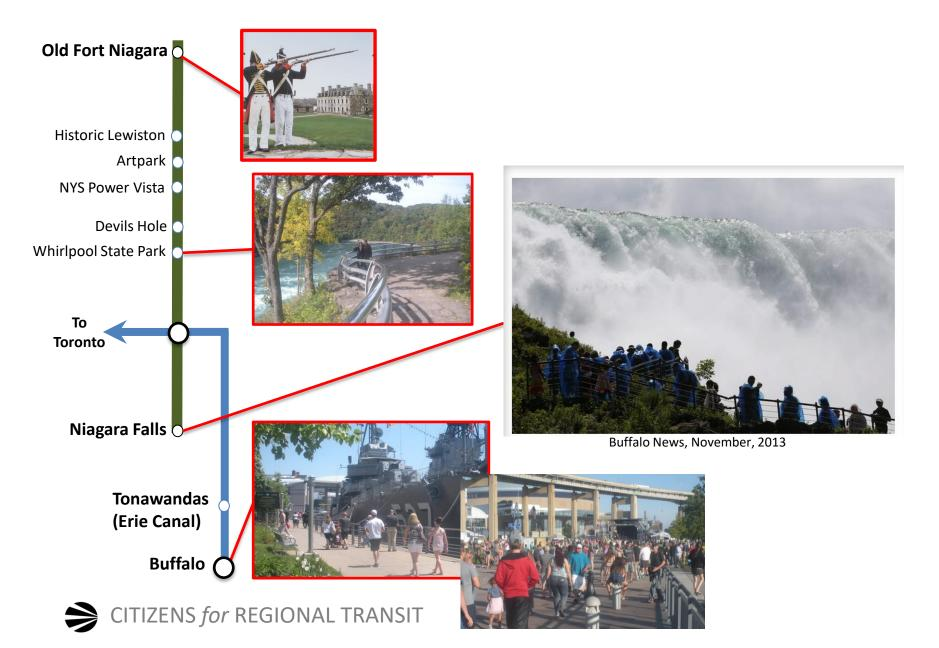
Crow's Nest in Niagara Falls is high on list for visitors to U.S. side, but the challenge is to make the list longer. Derek Gee/Buffalo News file photo

Little to do?

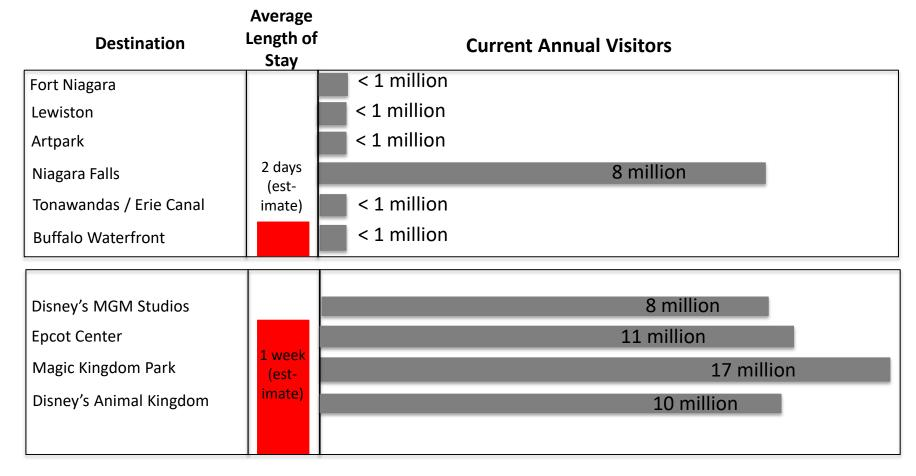
Really...???



Our Mission: Connect Our Waterfront



Connecting Our Waterfront with Transit Will Enhance Tourism (like it does elsewhere)





Topics

- Citizens for Regional Transit
- What we had and lost
- What other cities are doing to get it back
- The world's greatest waterfront
- Why extend Buffalo's Light Rail the financial case
- Transit and the Environment
- How You Can Help?
- Conclusion

Transit Oriented Development Stimulates Economic Development

An approach to development that focuses land uses around a transit station or within a transit corridor. Typically, it is characterized by:

- A mix of uses
- Moderate to high density
- Pedestrian orientation/connectivity
- Transportation choices
- Reduced parking
- High quality design

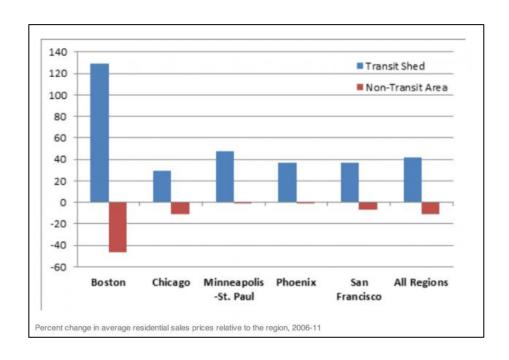
TOD occurs within one-quarter mile, or a five to seven minute walk of a transit station.

https://www.gbnrtc.org/tod





Real Estate Tip: Buy Near Transit City Planner Tip: Build More Transit



Lisi, Tom. "Real Estate Tip: Buy Near Transit." TransportationNation. 25 March 2013.

"People are voting with their feet" ...
"Consumers are looking for, and choosing. Neighborhoods that they're able to find more walkable features, that have lower transportation costs, and really just looking at communities in a smart way.

Sara Aiskerchen
 National Association of Realtors

Some Examples: Tempe, AZ

• Tempe, AZ

- Positively transformed neighborhoods
- Provided \$4B boost to the economy
- Trolley circulator under consideration based on LRT success

"I'm a Republican, and I didn't vote for Proposition 400. The light rail was a very expensive form of transportation. But the fact that it cleared up a blighted area and brought immense economic development is something that made me very interested... The light rail exceeded what it set out to do. There is value in these systems beyond just transporting people.

 Onnie Shekerjan, Tempe Councilwoman and Committee on Technology Chairperson

Tempe feeling many positive, unexpected benefits from light rail. http://www.mnn.com/greentech/transportation/stories/tempe-feeling-many-positive-unexpected-benefits-from-light-rail

Some More Examples

Portland, OR

- Total rail cost so far \$512M
- Real estate investment stimulated \$3.8B
- \$76M per in property taxes generated

LightRailNow! Light Rail Progress. http://www.lightrailnow.org/myths/m_por_2 006-01a.htm

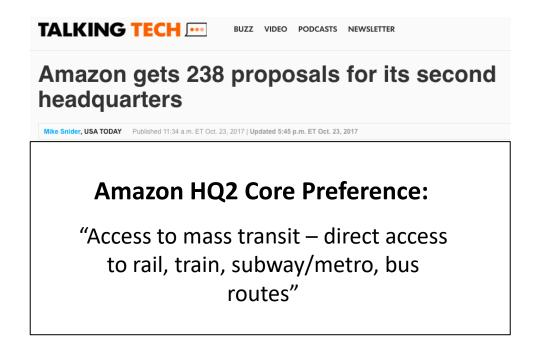
Cleveland, OH

- Euclid CorridorTransportation BRT
 - \$220M BRT investment
 - 6.8 miles dedicated ROW
 - Transformed communities along the route (attracted\$5.8B investment)

Healthline Drives Growth in Cleveland by Jason Helendrung. Urbanland. July 13, 2012.

http://urbanland.uli.org/Articles/2012/July/HellendrungHealt hLine

Businesses Looking for Cities that Are Well Connected by Transit!

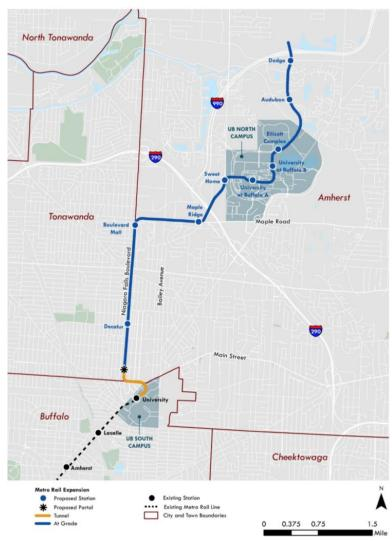


Amherst Extension Alignment Beginning Engineering Design



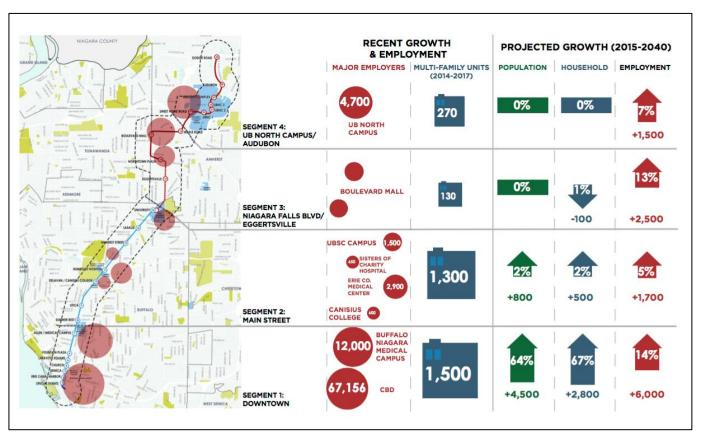
Source: NFTA Rail Expansion Draft EIS. December 2019

https://www.nftametrorailexpansion.com/pdfs/LPA_refinement_technical_report_012019.pdf





GBNRTC /NFTA Transit Oriented Development (TOD) Projections



Comprehensive Transit-Oriented Development Plan. Final Report. August 2018

https://static1.squarespace.com/static/56ccbbfd3c44d8670dbd1d84/t/5ba50772e2c4837b698a9a1b/1537542056538/Comprehensive+Transit-Oriented+Development+Plan+Executive+Summary+August+2018.pdf

Planned DL&W Extension



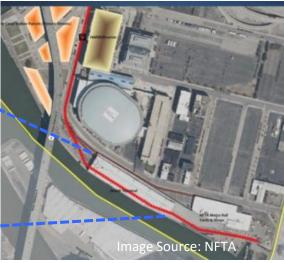
Rendering of DL&W Station

Source: NYS Buffalo Billion Website. https://buffalobillion.ny.gov/dlw-station

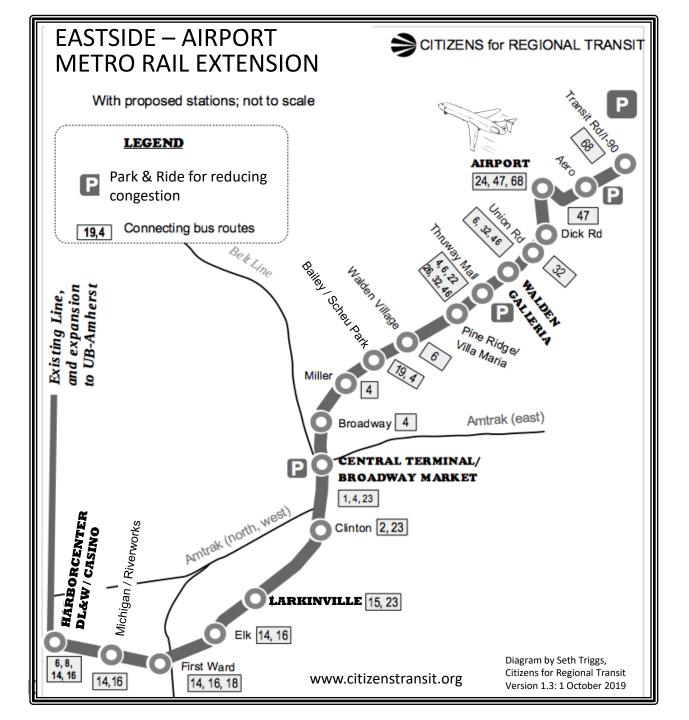








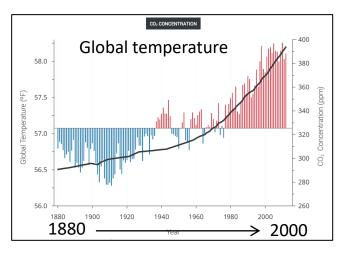
CRT
Proposed
Airport
Route



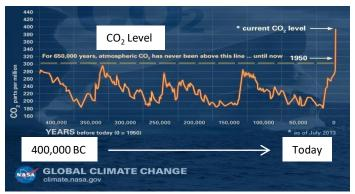
Topics

- Citizens for Regional Transit
- What we had and lost
- What other cities are doing to get it back
- The world's greatest waterfront
- Why extend Buffalo's Light Rail the financial case
- Transit and the Environment
- Is there public support?
- Conclusion

Greenhouse Gas Emissions Are the Problem



Source: National Climate Change Assessment Report. 2014. http://nca2014.globalchange.gov/report/our-changing-climate/observed-change.



Source. Climate.NASA.gov/evidence



Union of Concerned Scientists, Numerous publications, 2018


https://www.ucsusa.org/global-warming#.W8dzPS2ZMUE



Intergovernmental Panel on Climate Change (IPCC), United Nations, October 2018 http://www.ipcc.ch/report/sr15/

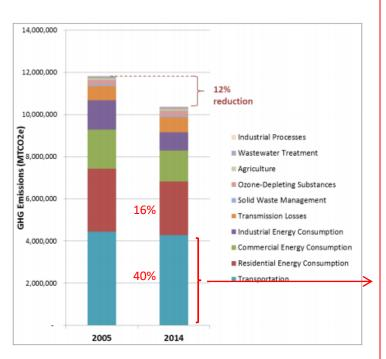


Erie County Commits to US Paris Climate Agreement Targets



- Reduce GHG emissions countywide by 26-28% below 2005 levels by 2025
- 100% renewable energy for County operations by 2030
- Actions:
 - Establish County Green House Gas (GHG) Inventory, update yearly
 - Establish County "Green Team" and "Energy Committee"
 - Establish green energy purchase programs
 - Incentivize use of public transportation

Opportunities for Reducing Residential Energy Consumption



Source: Erie County Commits to Paris

http://www.fta.dot.gov/documents/PublicTransportationsRoleInRespondingToClimateChange2010.pdf)











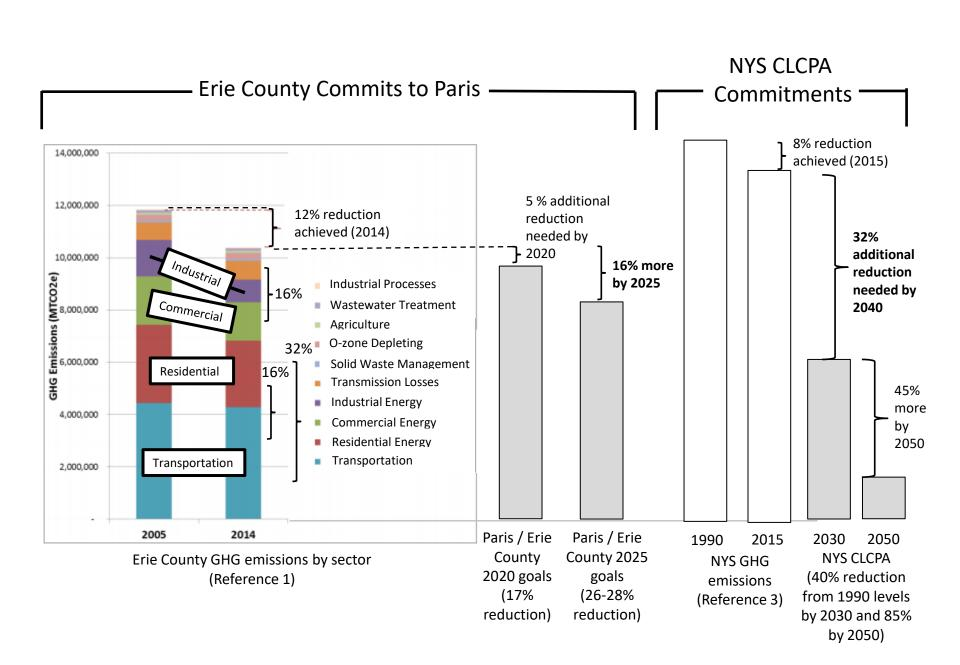
NYS Climate Leadership and Community Protection Act (CPCPA)

Overview

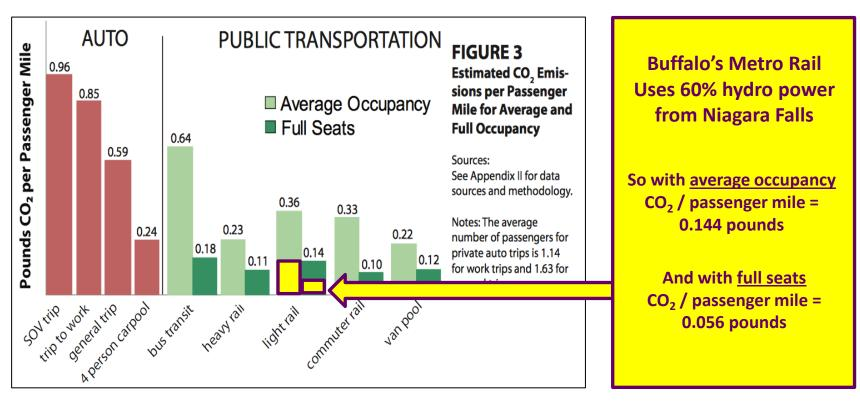
- 35-40% of benefits to historically disadvantaged communities
- Accelerates development of wind and solar energy
- Facilitates growth of energy storage technology
- NYS Electricity from renewables
 - 70% by 2030
 - 100% by 2040
 - Specific targets for offshore wind, solar and energy storage specified.
- Puts NYS on path to net zero emissions overall
 - 40% GHG emissions by 2030
 - 85% GHG emissions by 2050
 - This means reductions in the transportation sector!
- Offsets
 - only where technologically impossible to reduce emissions by other means
 - must be verifiable and permanent





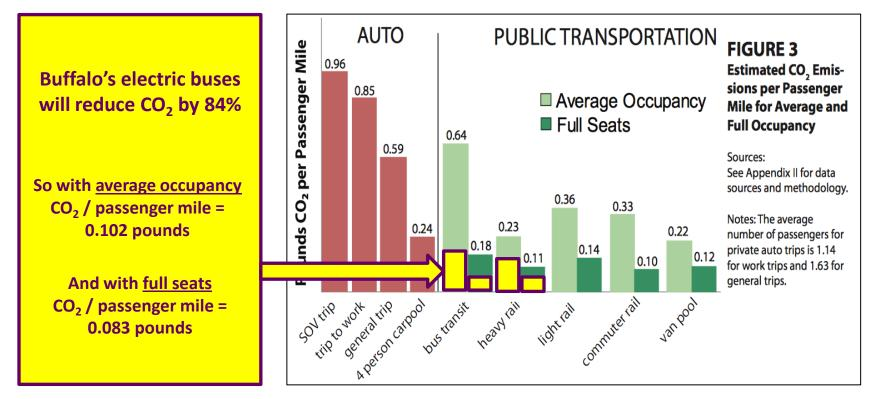


Transit Can Reduce CO2 Emissions, and We Can Do Even Better in Buffalo!



http://www.fta.dot.gov/documents/PublicTransportationsRoleInRespondingToClimateChange2010.pdf)

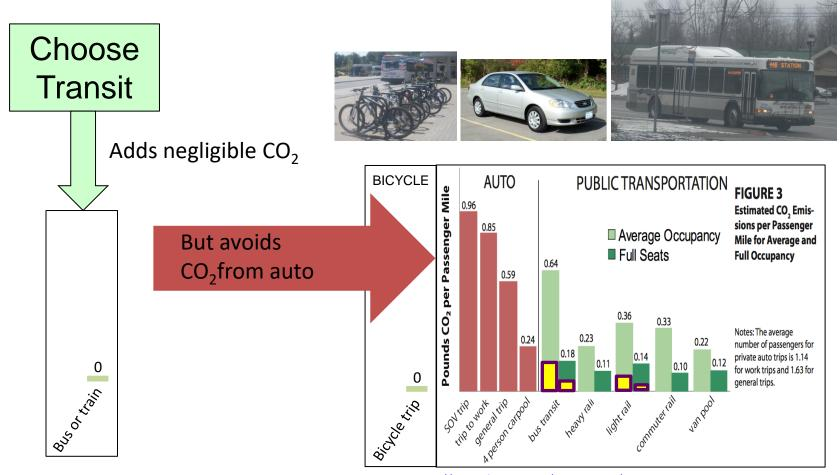
NFTA Is Moving to Electric Buses!



Source: Aber, Judah, Columbia University. Electric Bus Analysis for New York City Transit. May 2016.



The Effect of Choosing Between Driving or Taking Transit





 $\frac{http://www.fta.dot.gov/documents/PublicTransportationsRoleInResp}{ondingToClimateChange2010.pdf)}$

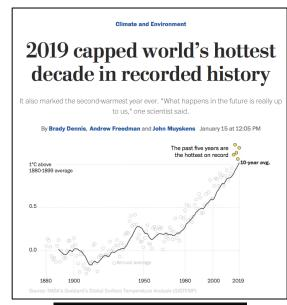
Transportation and Climate Initiative (TCI)

Overview

- 12 states (ME, VT, NH, MA, CT, NY, NJ, PA, NJ, DE, MD, VA)
- Commitment to reduce GHG emissions from transportation

Draft MOU Highlights

- Establish regional cap & invest program:
 - "... to transition to more sustainable, resilient, lower-carbon transportation sector"
 - "... that provides ... More transpoprtation options, improved air quality and public health..."
 - "...invest in programs to help... residents transition to affordable, low-carbon transportation options..."
 - "... Ensure benefits flow equitably to communities that are underserved by clean transportation alternatives, disproportionaltly bear the costs of the current transportation system or suffer disproportionate impacts of vehicular pollution and climate change..."
 - "... develop process for auctioning emission allowances..."
- Establish a regional CO₂emissions cap the will decline over time to reduce emissions from on-road diesel and finished motor gasoline..."



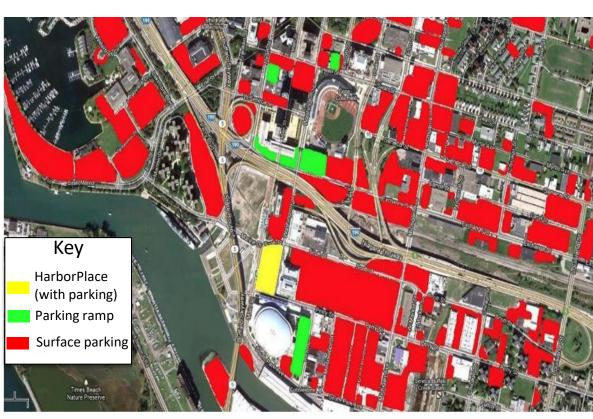




Buffalo's Waterfront (Zoomed-Out): without transit, a congestion and parking magnet







Courtesy of Mark Paradowski from the Preservation-Ready Sites

Electric Cars to the Rescue?

What if we all drove electric cars? Won't that solve the problem?

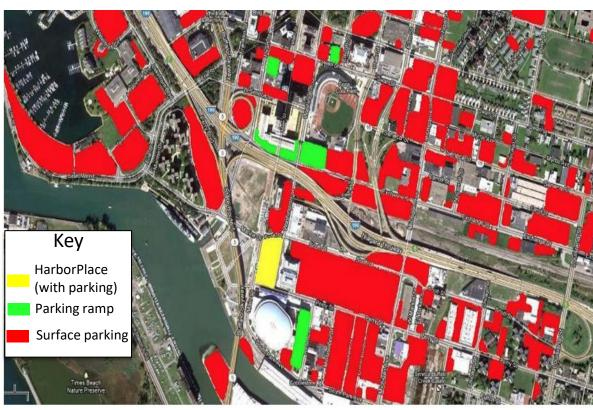


Image source: NYSERTA. Charge NY. https://www.nyserda.ny.gov/All-Programs/Programs/ChargeNY

Not Exactly...

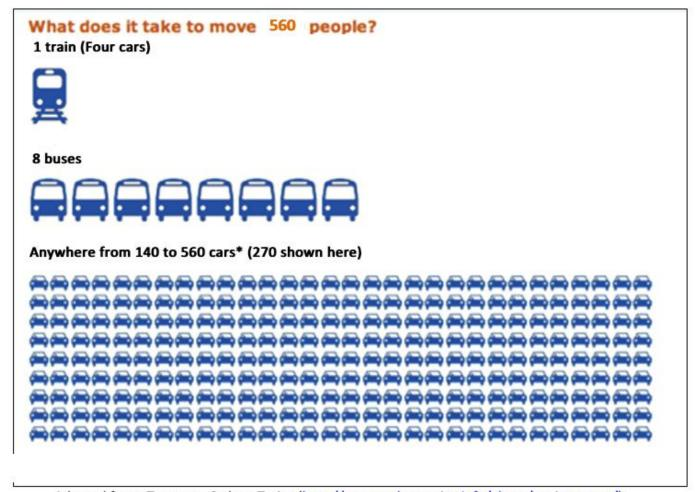






Courtesy of Mark Paradowski from the Preservation-Ready Sites

The Math Is Simple

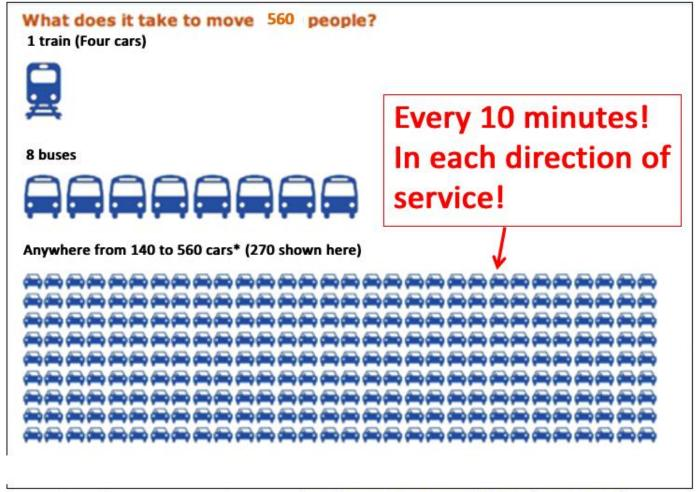


Adapted from: Transport Sydney Trains (http://www.sydneytrains.info/about/environment/)

^{*} From "RAILFAN GUIDES of the U.S"> Todd's Railfan Guide to the Buffalo, NY NFTA Light Rail System (http://www.railfanguides.us/ny/buffalo/lightrail/index.htm)



The Math Is Simple



Adapted from: Transport Sydney Trains (http://www.sydneytrains.info/about/environment/)

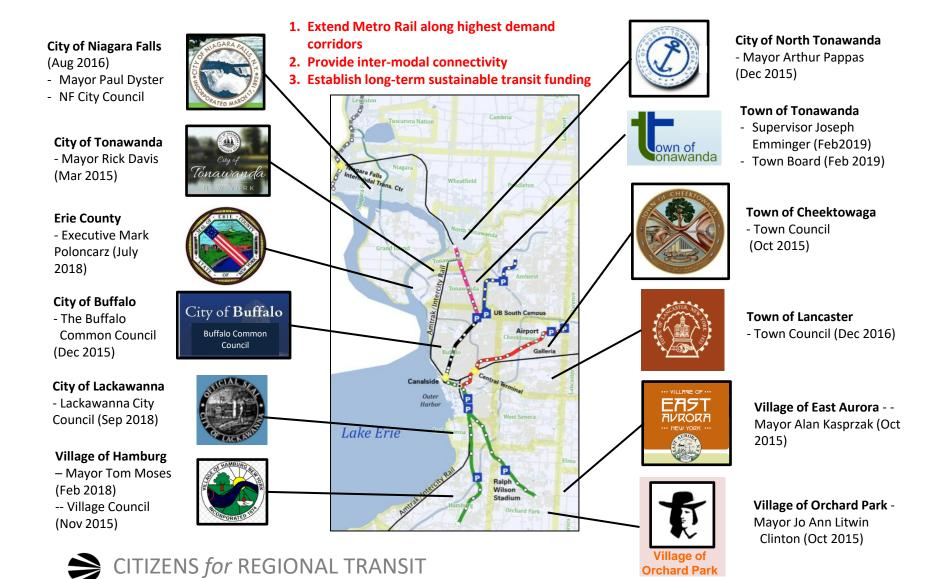
^{*} From "RAILFAN GUIDES of the U.S"> Todd's Railfan Guide to the Buffalo, NY NFTA Light Rail System (http://www.railfanguides.us/ny/buffalo/lightrail/index.htm)



Topics

- Citizens for Regional Transit
- What we had and lost
- What other cities are doing to get it back
- The world's greatest waterfront
- Why extend Buffalo's Light Rail the financial case
- Transit and the Environment
- Is there public support?
- Conclusion

Community Leaders Who Have Joined with Us to Demand a Transit Revolution!



Organizations That Have Signed

- 1. Amalgamated Transit Union (ATU) 1342
- 2. Alpha Kappa Chi
- 3. Buffalo-Niagara Gardening.com
- 4. BBN Homes LLC
- 5. Bijou Grill
- 6. Buffalo Computer Graphics
- 7. Buffalo Development Corporation
- 8. Buffalo First, Inc.
- 9. Buffalo Transportation Pierce Arrow Museum
- 10. Buffalo Urban League
- 11. Buffalo and Erie County Botanical Gardens
- 12. Buffalo Transit Central
- 13. Campaign for Greater Buffalo
- 14. Catholic Charities
- 15. Carmina Wood Morris
- 16. Cazenovia Community Resource Center
- 17. Central Terminal Restoration Corporation
- 18. Challenger Community News
- 19. Ciminelli Real Estate Corporation
- 20. Citizens 4 the Beautification of Lovejoy
- 21. Coalition for Economic Justice (CEJ)
- 22. Communications Workers of America (CWA 1133)
- 23. Concerned Ecumenical Ministry
- 24. Courtland Avenue Block Club
- 25. Daemon College Center for Sustainable Communications and Civic Engagement
- 26. Douglas Development Corporation
- Eco_Logic Studio, Architecture & Engineering, PLLC

- 28. Earth Spirit Educational Services Inc.
- 29. Environmental Services Group
- 30. Fillmore Corridor Neighborhood Coalition
- 31. Fillmore Forward
- 32. Friends of Times Beach
- 33. The Fruitbelt Coalition
- 34. Go Buffalo Niagara
- 35. Geo Operative
- 36. Global Villages Coalition
- 37. GoBike Buffalo
- 38. Greater Eastside Field of Dreams Block Club
- 39. Hostel Buffalo-Niagara
- 40. Housing Opportunities Made Equal
- 41. Human First Ergonomics
- 42. Interfaith Peace Network of WNY
- 43. iT Garden
- 44. Journey's End Refuge Service
- 45. Kaleida Health
- 46. Ken-Ton Chamber of Commerce
- 47. The Knoer Group, PLLC
- 48. Latin American Cultural Association
- 49. League of Women Voters (Buffalo Niagara)
- 50. Lincoln Memorial Church (UMC)
- 51. Masten Block Club Coalition
- 52. The Merry-Wood Block Club Association
- 53. NAACP Buffalo Branch
- 54. Network of Religious Communities
- 55. Partners for a Livable Western NY

- 56. Partnership for the Public Good (PPG)
- 57. Prisoners Are People Too
- 58. PUSH Buffalo (People United for Sustainable Housing
- 59. Re-Energize Buffalo
- 60. Restore Our Community Coalition (ROCC)
- 61. Riverside Salem UCC / DOC
- 62. Roebling Avenue Block Club
- 63. Sail Buffalo
- 64. Sierra Club (Niagara Group)
- 65. South Fillmore Block Club
- 66. University District Community Development Association
- 67. University Park Historic Block Club
- 68. VOICE Buffalo
- 69. Wellness Institute of Greater Buffalo
- 70. Westside Stories
- 71. WNY Law Center
- 72. WNY Peace Center
- 73. Young and Wright Architectural
- 74. 21st Century Park on the Outer Harbor

Signers by Category

18 Business leaders

56 Community organizations

Community Support for Transit Reflected in One Region Forward Outreach



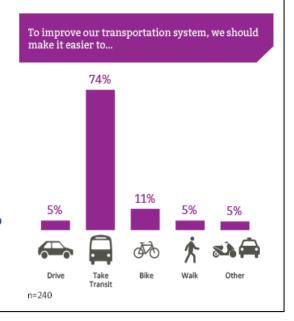




Question #3: To improve our transportation system, our top priority should be making it easier to...

- A. Drive
- B. Take Transit
- C. Bike
- D. Walk
- E. Other

A large majority of citizens (74%) responded that making it easier to take transit was key to improving our region's transportation system.



How should we move forward?

- "106 out of 115 (92%) maps said increase ways to get around without a car is a guiding principle"
- "On average participants added 59 miles of metro rail

How do our choices play out?

- "A larger percentage of jobs and homes would be served by transit"
- "We would depend less on cars for our daily trips, conserve more energy, and emit less carbon"

What could we do differently?

- "Connect land use to transportation, especially public transit"
- "The region should make transit funding and system improvement a top priority for advocacy and action"



Topics

- Citizens for Regional Transit
- What we had and lost
- What other cities are doing to get it back
- The world's greatest waterfront
- Why extend Buffalo's Light Rail the financial case
- Transit and the Environment
- Is there public support?
- Conclusion

Let's Connect our Region with Transit



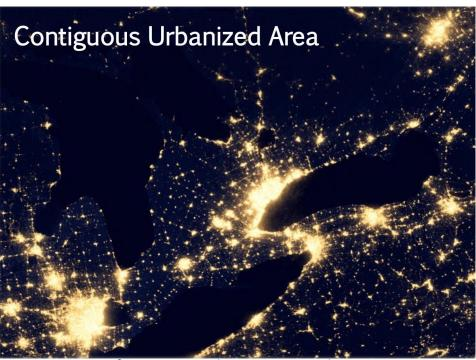


Image courtesy for Dan Leonard, Economic Development Director at the Buffalo Niagara Partnership

Toronto-Hamilton-Buffalo-Rochester

Population = 9 million

GDP = \$450 billion

